Doc No: TEA 3/3/7/2 F-004
Revision No: 1
Effective Date: 01.07.2017

Page No: 1 of 4
Approved by:



# REPORTING PERIOD: 20 – 31 OCTOBER 2017



ISSUE No.: 03 SEASON: 2017/18 RELEASED: 06/11/2017

# **CONTENTS**

L	CONTENTS				
(	CONTENTS1				
]	HIGHLIGHTS1				
]	RAINFALL SYNOPSIS AND PROGNOSIS1				
]	RAINFALL AND TEMPERATURES2				
	RAINFALL2				
	TEMPERATURES2				
]	MAIZE AND OTHER CROPS3				
	MAIZE CROP STAGE AND CONDITION3				
	OTHER CROPS3				
	CURRENT FARMING ACTIVITY3				
]	LIVESTOCK AND PASTURES3				
1	WATER SITUATION4				
]	MEDIUM-TERM OUTLOOK4				
	RAINFALL4				
	TEMPERATURE4				
	SOIL MOISTURE4				
	WIND SPEED4				

### **HIGHLIGHTS**

- > Below average rainfall received...
- Slight improvement in vegetation
- Land preparation activities observed....
- Improved rainfall forecasted.....
- Cold to warm temperatures anticipated.....
- Improvement in soil moisture expected.....

# RAINFALL SYNOPSIS AND PROGNOSIS

### > Synopsis - Past Ten days

Improved rainfall received, but below average and previous season (2016/17) in the third dekadal of October in some parts of the country with temperatures varying from colder to hotter than normal in most parts of the country.

### PROGNOSIS - NEXT TEN DAYS

The passage of a frontal system coupled with upper level trough will result in light rain mainly on high grounds between today and Wednesday. Then from Thursday to Saturday, an upper high will draw moisture from the tropics (Tropical air) into the country, resulting with rains especially on high grounds. On Sunday to Monday, there will be a dominance of an upper high resulting with subsidence that will result with partly cloudy conditions.

Compiled and Issued by: Agrometeorological Unit, Swaziland Meteorological Service, Ministry of Tourism and Environmental Affairs.

Box 2652, Mbabane, Swaziland. (+268) 2404 8859 / 2404 6274. Fax: 2404 1530

Doc No: TEA 3/3/7/2 F-004
Revision No: 1
Effective Date: 01.07.2017
Page No: 2 of 4
Approved by:

### RAINFALL AND TEMPERATURES

#### RAINFALL

Below average rainfall was observed in some parts of the country during the dekad (**Figure 1**). Only a few parts of the Highveld received rainfall of up to 40mm (**Map 1**).

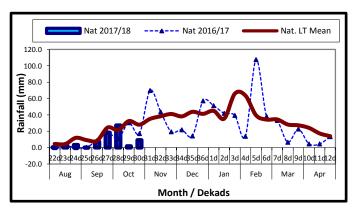
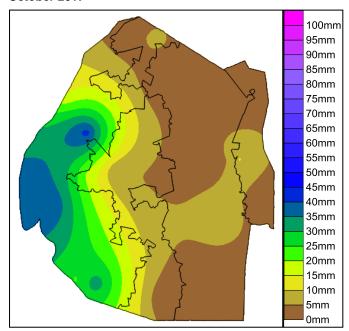


Figure 1: Rainfall distribution as third dekad of October 2017



Map 1: Spatial rainfall distribution for third dekad October 2017

	HV	MV	LV	LP
2016/17	16	16	19	20
Average	38	30	20	35
2017/18	22	7	2	6
Anomaly	-16	-23	-18	-20

Table 1: Rainfall (mm) for 3<sup>rd</sup> dekad October 2017

#### **TEMPERATURES**

About average maximum temperatures (**Figure 2**) and slightly below average minimum temperatures (**Figure 3**) were observed in the reporting period

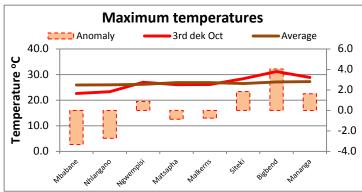


Figure 2: Minimum temperature as third dekad of October 2017

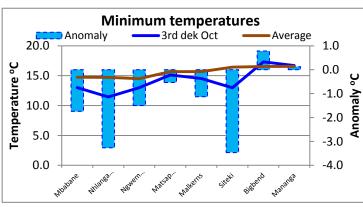


Figure 3: Maximum temperature as third dekad of October 2017

Doc No: TEA 3/3/7/2 F-004 Revision No: 1

Effective Date: 01.07.2017

Page No: 3 of 4
Approved by:

### MAIZE AND OTHER CROPS

#### MAIZE CROP STAGE AND CONDITION

Very few farmers have planted maize after the early rains in the Highveld and Middleveld, however very few have been observed to have germinated. Very few cases of germination failure due to insufficient moisture reported (**Picture 1**).



Picture 1: Maize failed to germinate in this field at Tikhuba

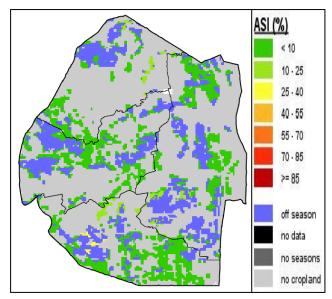
#### **OTHER CROPS**

No other crops observed to be planted.

#### **CURRENT FARMING ACTIVITY**

Ploughing is the prevailing farming activity carried out by farmers and a few planting maize.

Most of the cropping areas as obtained from FAO, show signs of a normal start as depicted in the Agricultural Stress Index (Map 2).



Map 2: Agricultural Stress Index (ASI) as of 31st October 2017

### LIVESTOCK AND PASTURES

Vegetation is slightly improving as depicted by the positive anomaly (**Image 2**). Livestock is reported to be in average condition in most parts (**Picture 2**).



Picture 2: Cattle grazing at Tikhuba

Doc No: TEA 3/3/7/2 F-004		
Revision No: 1		
Effective Date: 01.07.2017		
Page No: 4 of 4		
Approved by:		

## WATER SITUATION

Water condition continues to be satisfactory in some parts with a few places experiencing shortages, especially for livestock.

## **MEDIUM-TERM OUTLOOK**

#### RAINFALL

Occasional light rain with partly cloudy episodes expected in the outlook period.

#### **TEMPERATURE**

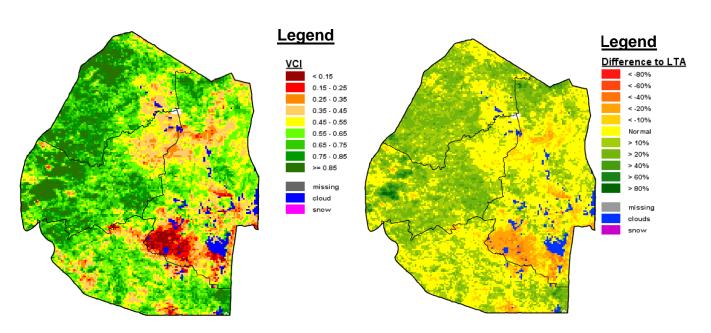
Temperatures will vary from cold to warm in most parts and hot in the Lowveld during the outlook period.

#### **SOIL MOISTURE**

An improvement in soil moisture is anticipated.

#### WIND SPEED

Light Northerly winds forecasted in the outlook period.



<u>Image 1:</u> Vegetation Condition Index image (3<sup>rd</sup> Dekad October 2017) *Source: FAO-GIEWS* 

Image 2: Vegetation Anomaly image (3<sup>rd</sup> Dekad October 2017)
Source: FAO-GIEWS

Compiled and Issued by: Agrometeorological Unit, Swaziland Meteorological Service, Ministry of Tourism and Environmental Affairs. Box 2652, Mbabane, Swaziland. (+268) 2404 8859 / 2404 6274. Fax: 2404 1530