Doc No: TEA 3/3/7/2 F-004 Revision No: 1

Effective Date: 01.07.2017

Page No: 1 of 5
Approved by:

REPORTING PERIOD: 21 – 31 DECEMBER 2017





ISSUE No.: 09 SEASON: 2017/18 RELEASED: 05/01/2018

CONTENTS

HIGHLIGHTS1
CONTENTS1
RAINFALL SYNOPSIS AND PROGNOSIS1
RAINFALL AND TEMPERATURES2
RAINFALL2
TEMPERATURES2
MAIZE AND OTHER CROPS3
MAIZE CROP STAGE AND CONDITION3
OTHER CROPS4
CURRENT FARMING ACTIVITY4
LIVESTOCK AND PASTURES4
WATER SITUATION4
MEDIUM-TERM OUTLOOK4
RAINFALL4
TEMPERATURE4
SOIL MOISTURE4
WIND SPEED4

HIGHLIGHTS

- Slightly above average rainfall received...
- > An improvement in vegetation...
- Planting and weeding activities observed....
- Below average rainfall forecasted.....
- Warm to hot temperatures anticipated.....
- Decrease in soil moisture expected.....

RAINFALL SYNOPSIS AND PROGNOSIS

> SYNOPSIS - PAST TEN DAYS

Slightly above average rainfall was recorded in most parts of the country as a result of influence from atmospheric disturbances and causing severe hailstorms and strong winds in some parts of the country.

➤ Prognosis - Next Ten days

The deepening of sub-tropical depressions over northern parts of the SADC region coupled with the upper atmospheric high's position will restrict significant moisture over the country, thus reduced rainfall activity.

Doc No: TEA 3/3/7/2 F-004
Revision No: 1
Effective Date: 01.07.2017
Page No: 2 of 5
Approved by:

RAINFALL AND TEMPERATURES

RAINFALL

Slightly above average rainfall observed during the dekad (**Figure 1**) with severe storms on the 25th and 31st December 2017. This was accompanied by hail and strong winds which caused severe damage to buildings, infrastructure and field crops mainly in the Hhohho, Manzini and Lubombo regions.

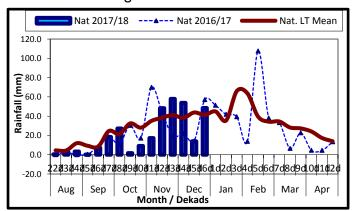
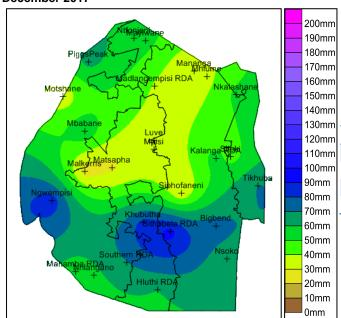
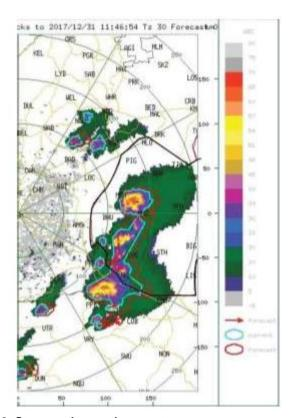


Figure 1: Rainfall distribution as 3rd dekad of December 2017



Map 1: Spatial rainfall distribution for 3rd dekad December 2017



Map 2: Storm path over the country

Only the Highveld recorded below average rainfall during the reporting period, while the rest of the Agroecological zones observed above average rainfall (**Table 1**)

Table 1: Rainfall (mm) for 3rd dekad December 2017

	HV	MV	LV	LP
2016/17	66	50	46	67
Average	59	37	30	39
2017/18	42	42	52	58
Anomaly	-17	5	23	19

TEMPERATURES

Warm to hot temperatures were experienced during the reporting period (Figure 2) and (Figure 3).

E-mail: dudu@swazimet.gov.sz

Doc No: TEA 3/3/7/2 F-004 Revision No: 1 Effective Date: 01.07.2017 Page No: 3 of 5 Approved by:

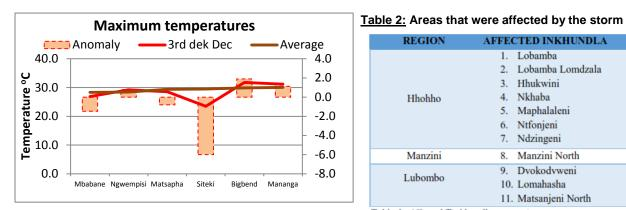


Figure 2: Minimum temperature as 3rd dekad of December 2017

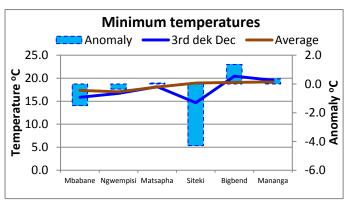


Figure 3: Maximum temperature as 3rd dekad of December 2017

MAIZE AND OTHER CROPS

MAIZE CROP STAGE AND CONDITION

Most of the maize crop is currently at early vegetative-to-late-vegetative stages. few that was planted early is at tasseling stage.

The condition of the crop is good in most places, save for some that was affected by the storm (Picture 1). Most of the crop at early stages will recover. Vegetables were also not spared during the storm (Picture 2).

	,
REGION	AFFECTED INKHUNDLA
	 Lobamba
	Lobamba Lomdzala
	Hhukwini
Hhohho	4. Nkhaba
	Maphalaleni
	6. Ntfonjeni
	7. Ndzingeni
Manzini	8. Manzini North
T. J L.	Dvokodvweni
Lubombo	Lomahasha
	11. Matsanieni North



Picture 1: Maize damaged by storm at Zombodze in the Manzini region



Picture 2: Cabbage and green pepper after the storm

E-mail: dudu@swazimet.gov.sz

Doc No: TEA 3/3/7/2 F-004
Revision No: 1
Effective Date: 01.07.2017
Page No: 4 of 5
Approved by:

OTHER CROPS

Some groundnuts and sweet potatoes observed to be growing well in some parts. Most legumes survived the storm damage.

CURRENT FARMING ACTIVITY

Farmers continue to be busy with planting (**Picture 3**) and weeding in most parts of the country.



Picture 3: Planted fields at Ngwempisi

LIVESTOCK AND PASTURES

A continued improvement in livestock conditions especially cattle was noticed in most parts (**Picture 4**) as a result of much improved vegetation (**Image 1 and 2**). A few cattle were struck by lightning during the recent storm.



Picture 4: Cattle grazing at Mankayane

WATER SITUATION

Most major rivers have since improved in the country and rivers have healthy flows.

MEDIUM-TERM OUTLOOK

RAINFALL

Below average rainfall forecasted for the outlook period.

TEMPERATURE

Warm to hot temperatures expected in most parts during the outlook period.

SOIL MOISTURE

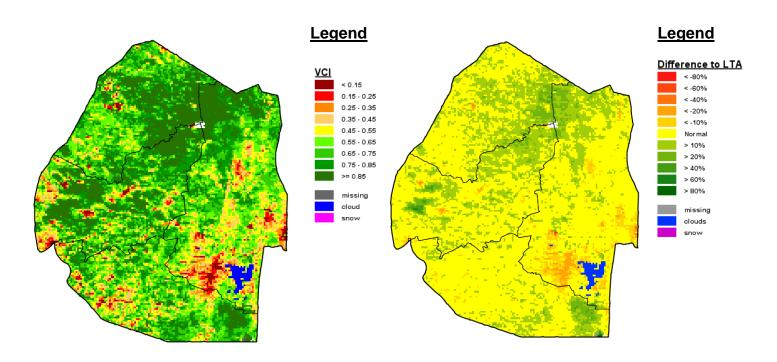
Decrease in soil moisture expected in the outlook period.

WIND SPEED

Winds will be light to moderate breeze speeds.

E-mail: dudu@swazimet.gov.sz

Doc No: TEA 3/3/7/2 F-004
Revision No: 1
Effective Date: 01.07.2017
Page No: 5 of 5
Approved by:



<u>Image 1:</u> Vegetation Condition Index image (3rd Dekad December 2017) *Source: FAO-GIEWS*

Image 2: Vegetation Anomaly image (3rd Dekad December 2017)
Source: FAO-GIEWS